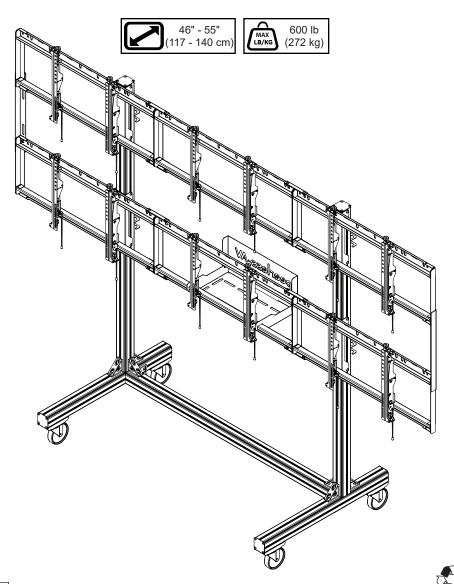
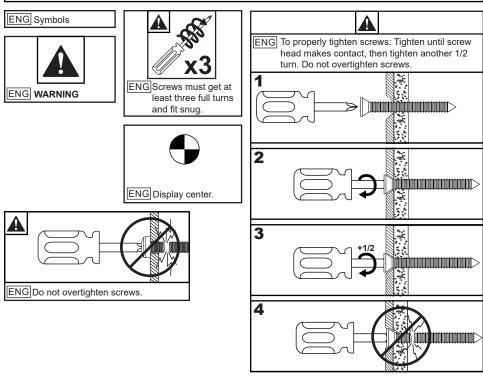
peerless-AW®

DS-C555-3X2

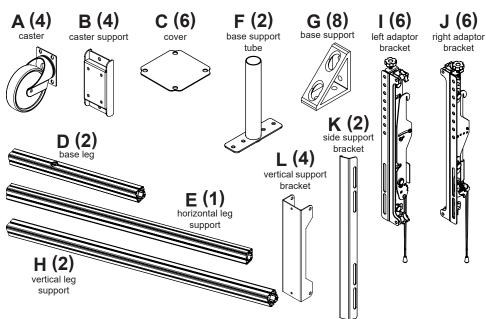


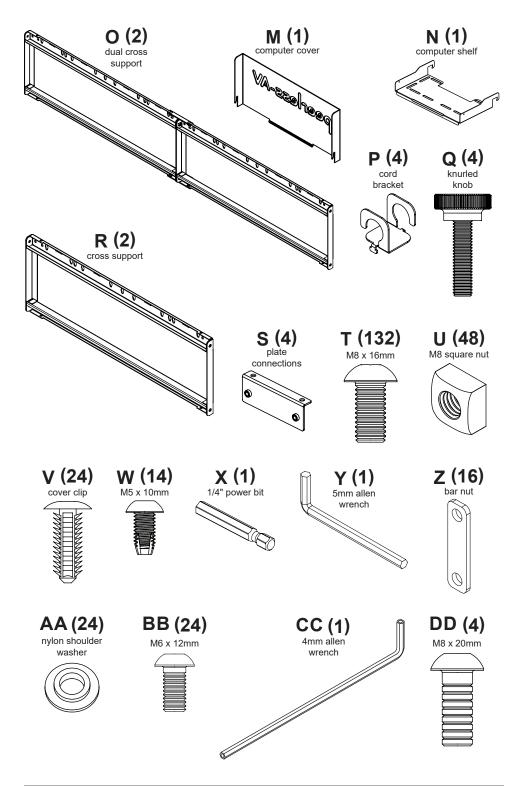
WARNING

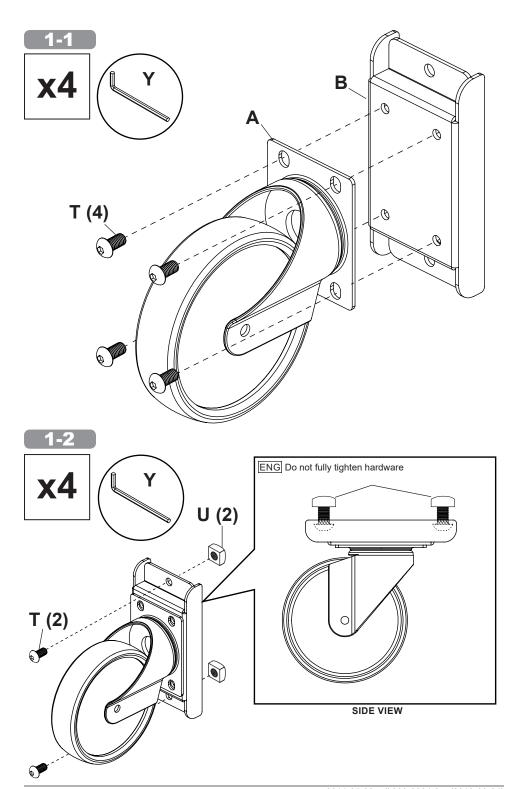
ENG - Do not begin to install product until you have read and understood the instructions and warnings contained in this user guide. Always use an assistant or mechanical lifting equipment to safely lift and position equipment. This product must be installed onto flat, hard, level surface to prevent tipping. Use with heavier displays may result in instability causing tip over resulting in death or serious injury. The cart or stand is not affixed or secured to the floor, and may therefore tip over and/or fall if screen and/or stand is shaken or hit. Displays must be removed before moving cart. Not recommended for use in areas with heavy traffic. This product is intended for indoor use only. Use of this product outdoors could lead to product failure or personal injury. Screws must be tightly secured. Do not overtighten screws or damage can occur and product may fail. Never exceed the Maximum Load Capacity. Be careful not to pinch fingers when operating the mount. Death or serious injury may occur when children climb on audio and/or video equipment furniture. A remote control or toys placed on the furnishing may encourage a child to climb on the furnishing and as a result the furnishing may tip over on to the child. Relocating audio and/or video equipment to furniture not specifically designed to support audio and/or video equipment may result in death or serious injury due to the furnishing collapsing or over turning onto a child. For support please call customer care at 1-800-865-2112.

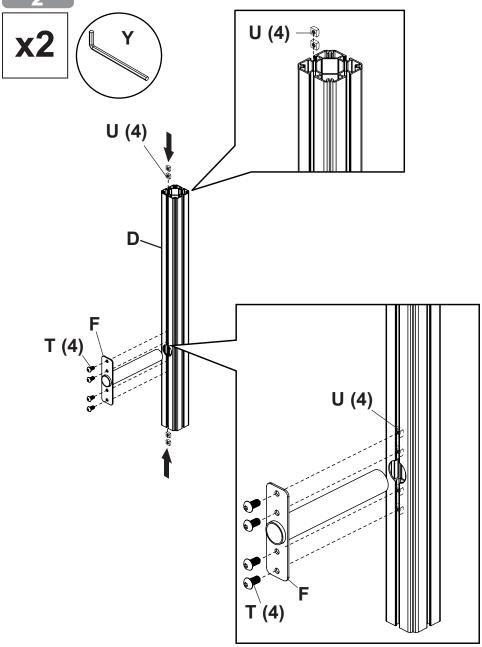


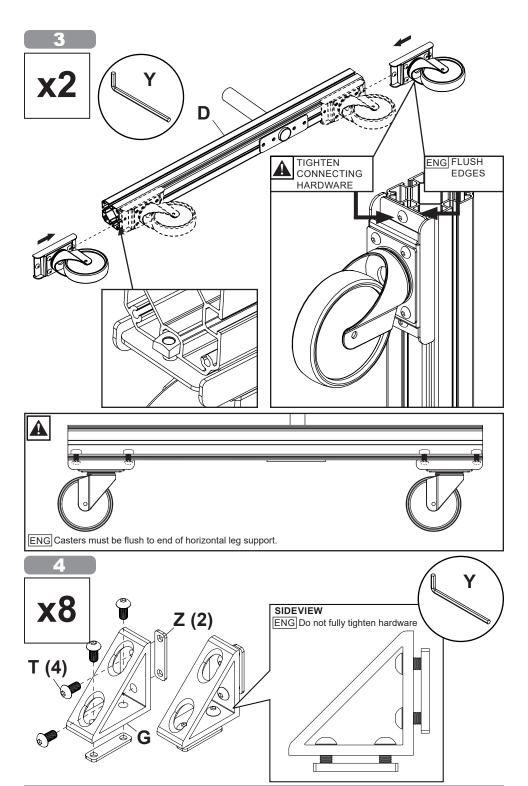
Parts List			
	Description	Qty	Part #
Α	caster, 5" swivel	4	600-0026
В	caster support	4	145-T1799
С	cover	6	145-T1809
D	base leg	2	145-T1767
E	horizontal leg support	1	145-T1785
F	base support tube	2	145-T1812
G	base support	8	560-T1261
Н	vertical leg support	2	146-T1131
- 1	left adaptor bracket	6	146-1609
J	right adaptor bracket	6	146-1608
K	side support bracket	2	145-T1807
L	vertical support bracket	4	145-T1806
M	computer cover	1	145-T1930
N	computer shelf	1	145-T1931
0	dual cross support	2	146-T1905
P	cord bracket	4	146-T1321
Q	knurled knob	4	560-1160
R	cross support	2	146-T1904
S	plate connections	4	145-T1821
Т	M8 x 16mm socket button screw	132	520-9527
U	M8 square nut	48	530-1066
V	cover clip	24	590-0317
W	M5 x 10mm type-f, socket pin screw	14	520-1164
Х	1/4" power bit	1	560-0263
Υ	5mm allen wrench	1	560-9640
Z	bar nut	16	146-1319
AA	nylon shoulder washer	24	590-2233
ВВ	M6 x 12mm socket pin screw	24	520-1050
CC	4mm allen wrench	1	560-9646
DD	M8 x 20mm screw	4	520-1754

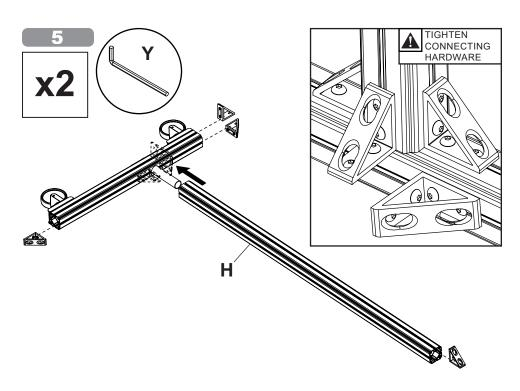


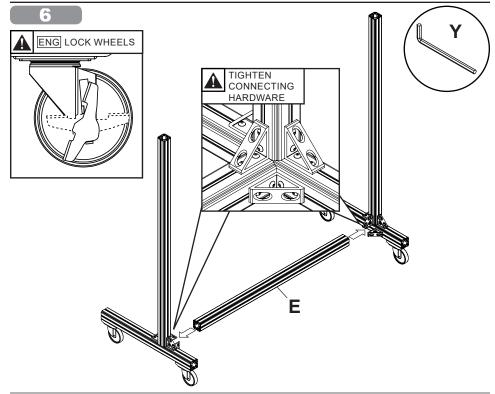




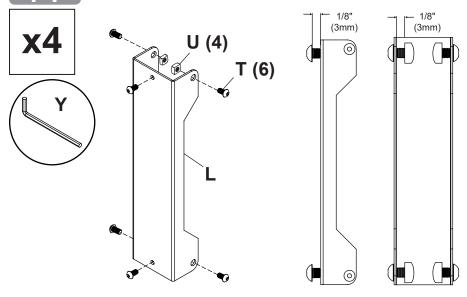


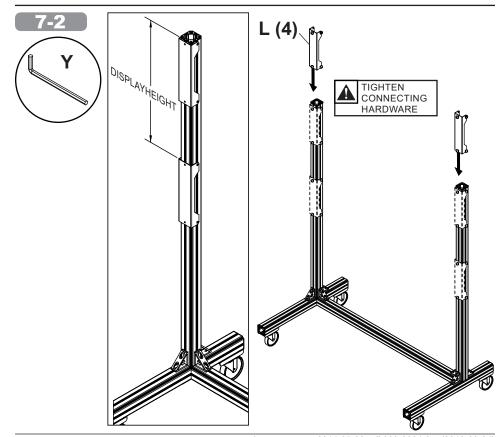


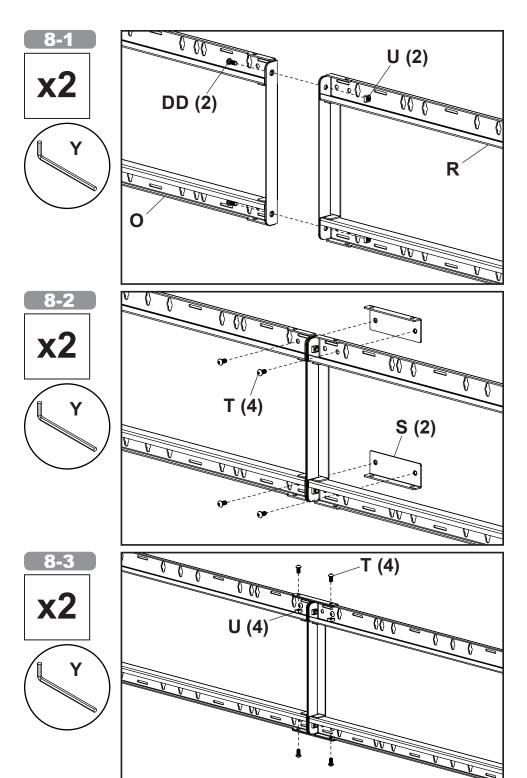


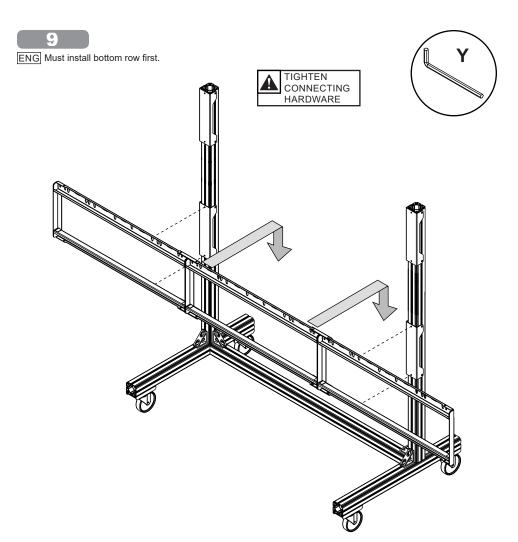


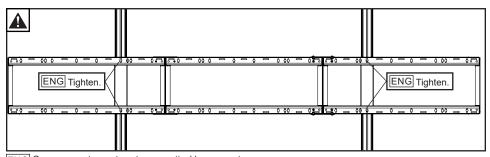




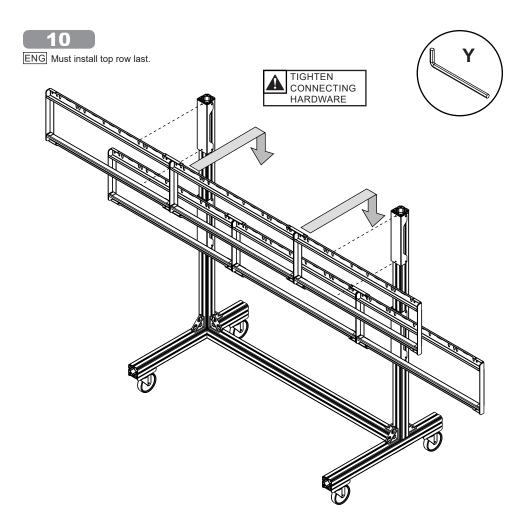


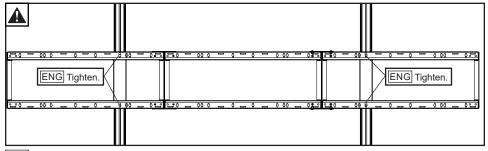




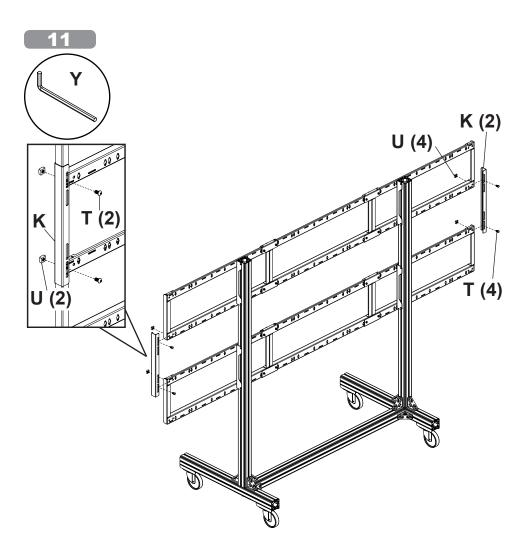


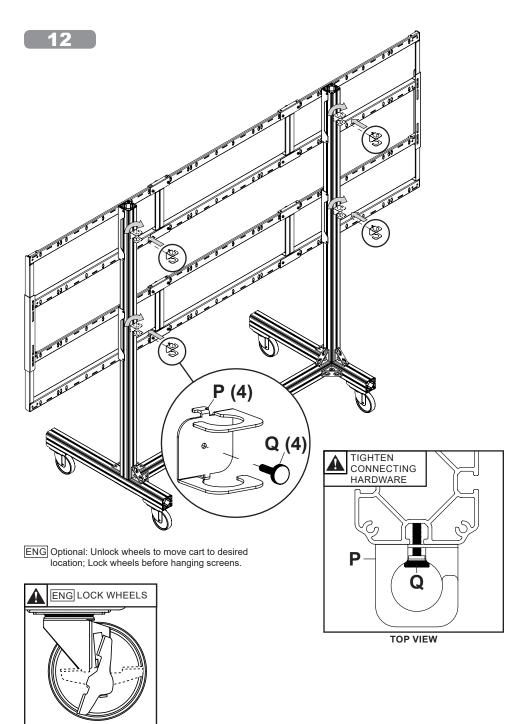
ENG Cross supports must center on vertical leg supports.

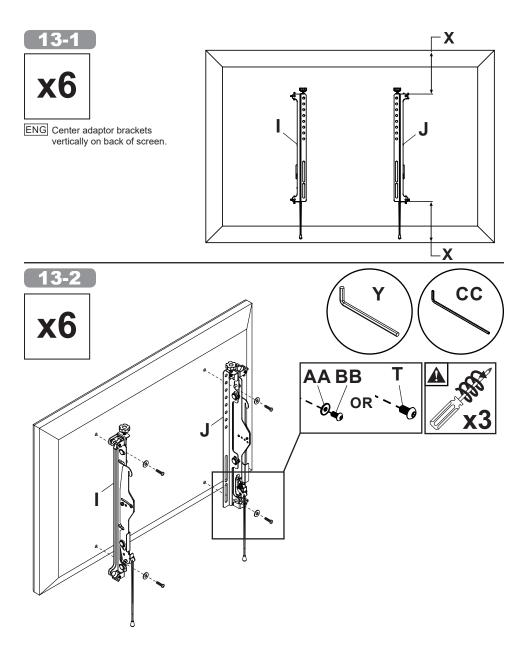




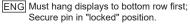
ENG Cross supports must center on vertical leg supports.

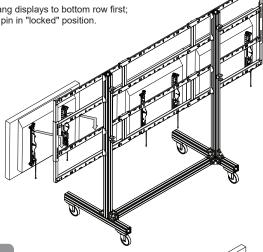


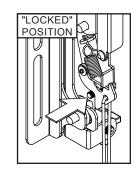




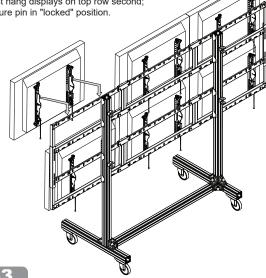


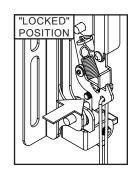




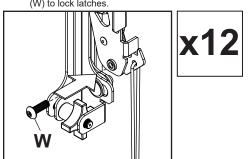


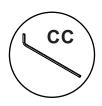
ENG Must hang displays on top row second; Secure pin in "locked" position.

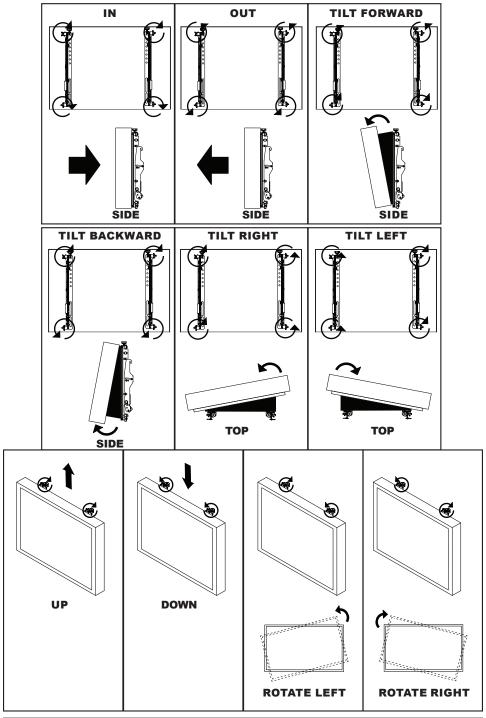


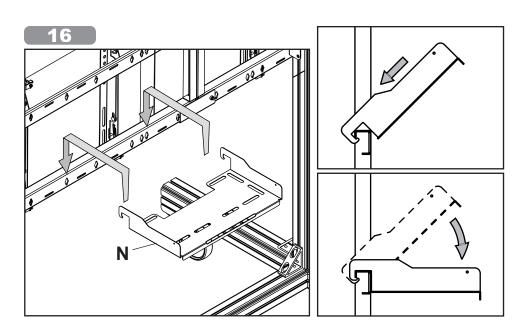


ENG Optional: Insert M5 x 10mm type-F socket pin screws (W) to lock latches.

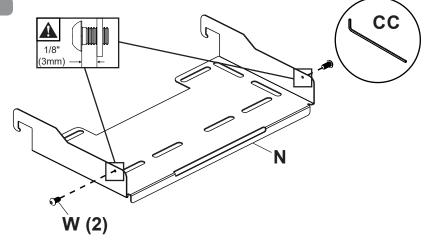




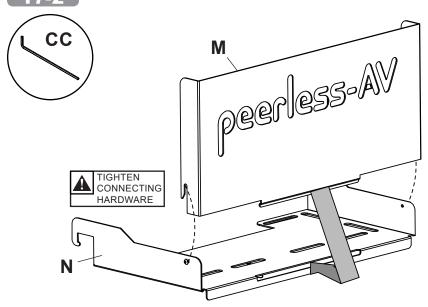


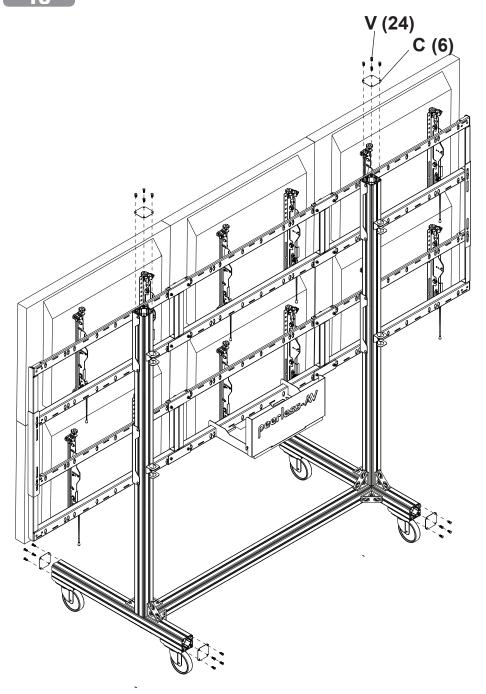


17-1

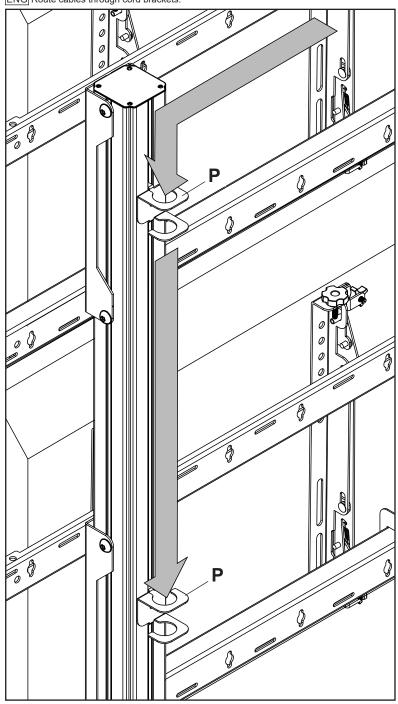


17-2



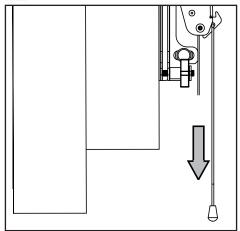


ENG Route cables through cord brackets.

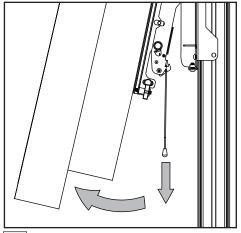




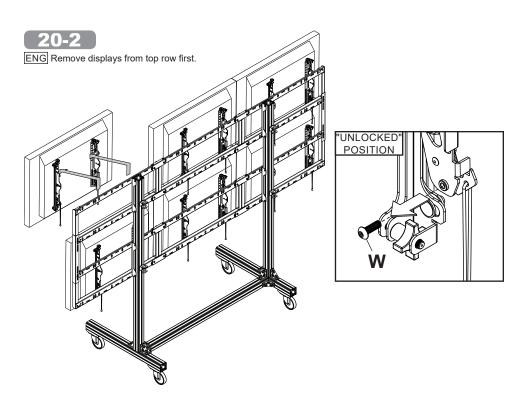
ENG Display removal

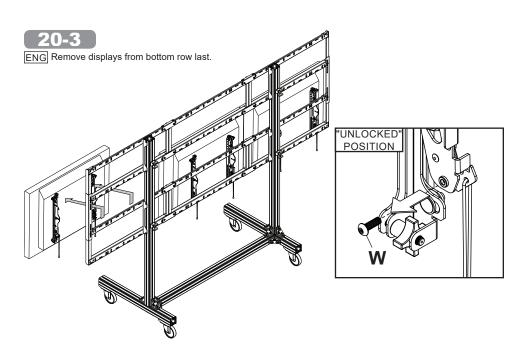


ENG Pull down on bracket cords and hold.



ENG Swing screen away from cart and lift to remove.





I IMITED FIVE-YEAR WARRANTY

Peerless Industries, Inc. ("Peerless-AV") warrants to original end-users that each Peerless-AV® mounting product will be free from defects in material and workmanship, under normal use, for the applicable warranty period (from date of the original installation of the product). At its option, Peerless-AV will repair or replace, or refund the purchase price of, any product which fails to conform with this warranty.

Any implied warranty of merchantability or fitness for a particular purpose shall be limited to the period of the express warranty set forth below.

In no event shall Peerless-AV be liable for incidental or consequential damages, whether or not secured by a security device which may be included with the product.

Some states do not allow limitations on how long an implied warranty lasts, or the exclusion of incidental or consequential damages, so the above limitation and/or the above exclusion may not apply to you.

This warranty does not cover damage caused by incorrect selection, installation or the failure to follow Peerless-AV instructions or warnings when installing, using or storing the product.

This warranty gives specific legal rights, and you may also have other rights which vary from state to state. To make a warranty claim in North America, contact Peerless-AV customer care at 1-800-865-2112. See complete global warranty information for regions outside North America at www.peerless-av.com/en-uk/customer-care/warranties-returns.



Peerless-AV 2300 White Oak Circle Aurora, IL 60502

Email: tech@peerlessmounts.com
Ph: (800) 865-2112
Fax: (800) 359-6500
www.peerless-av.com

Peerless-AV Europe Unit 3 Watford Interchange,

Unit 3 Wattord Interchange, Colonial Way, Watford, Herts, WD24 4WP, United Kingdom Customer Care 44 (0) 1923 200 100 www.peerless-av.com

© 2019, Peerless Industries, Inc.

Peerless-AV de Mexico

Ave de las Industrias 413 Parque Industrial Escobedo Escobedo N.L Mexico 66062 Servicio al Cliente 01-800-849-65-77 www.peerless-av.com

© 2019, Peerless Industries, Inc.