Frame

ET-PFD510

Description

This frame is designed especially for use on the Panasonic's applicable projector. The frame can also be used for a dual stack configuration in which two projectors are used together.

Specifications Dimensions (W \times H \times D): 712 \times 408.5 \times 932 mm

(28-1/32 × 16-3/32 × 36-11/16 inches)

Weight*: Approximately 19.4 kg (42.8 lbs)

Applicable projector: PT-DZ21K/DS20K/DW17K

* Average value. May differ depending on the actual unit.

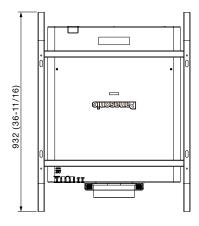
Parts	Frame (already assembled)	Spring washers (M10)
	Washer-fitted hexagonal bolts (M6 x 30) 6	Washers (M10)16
	Hex bolts (M10 × 140)	Hexagonal nuts (M6)8
	Adjustment nuts (M10)4	Square washers16

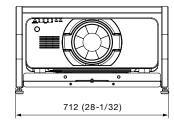
Caution:

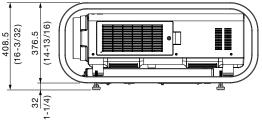
- Mounting should be done by a qualified technician.
- Make sure that the mounting (ceiling) area has sufficient strength.
- Read the enclosed mounting instructions thoroughly before starting.
- Do not use an electric screwdriver or impact driver to tighten screws. Use a torque driver or hexagon torque wrench and tighten screws to the torque specified in the instructions.
- When the product is no longer going to be used, have it disposed of quickly by a professional disposal service.

Dimensions

Illustration shows the frame attached to a projector.







unit : mm (inch)

 $\label{eq:NOTE:note} \textbf{NOTE: This illustration is not drawn to scale.}$

Weights and dimensions shown are approximate. Specifications subject to change without notice.