

UNDER-COUNTER BEVERAGE CENTER

Featuring IQ-Touch™ Electronic Controls



SIGNATURE FEATURES



PERFECT SET® TEMPERATURE CONTROL

Chill your beverage to the ideal serving temperature with the Perfect Set® temperature control anywhere between 34 and 45 degrees.



LUXURY-DESIGN® LED LIGHTING

Blue LED display is as beautiful as it is functional, keeping your beverages and wine clearly visible. In display mode, the lights can stay on to display your wine collection.



LUXURY-GLIDE® SHELVES

With a ball bearing system, shelves are so smooth they extend effortlessly.



INTEGRATED CONTROLS

Controls are located on the top of the door so they're easy to set when needed, and hidden from view when the door is closed.

El24BC10QS

PRODUCT DIMENSIONS

Height (Adjustable) 33-3/4" - 34-3/4"

Width 23-7/8" 26-3/8" Depth

MORE EASY-TO-USE FEATURES

MULTIPLE STORAGE OPTIONS

A display rack and two fully extendable glass shelves provide maximum versatility.

UV FILTERED GLASS DOOR

Helps protect wine's flavor from deterioration caused by harmful UV-rays.

PUREADVANTAGE® AIR FILTRATION

Keeps air fresh by circulating fresh, clean air throughout.

PLATINUM STAR® LIMITED WARRANTY

Our exclusive limited warranty that includes a 3-year coverage on parts and one year on labor without charge1.

VERSATILE INSTALLATION OPTIONS

Use freestanding or under counter. Doors are reversible for either left- or right-swing operation — making placement even easier.

REFRIGERATOR ALARM SYSTEM

Notifies you if there's been a power failure, if a door stays open longer than five minutes and if the interior temperature of the beverage center exceeds 10 degrees from set-point for more than 60 minutes.

A.D.A. COMPLIANT

When properly installed, this model is A.D.A.-qualified based on the United States Access Board's A.D.A./A.B.A. Accessibility Guidelines and the Department of Justice's 2010 A.D.A. Standards for Accessible Design.

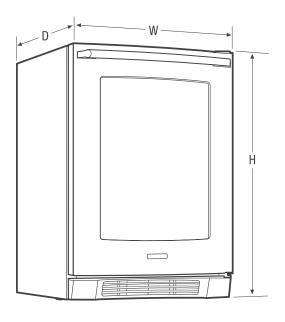
Available in:



'Eligibility based on product registration with Electrolux North America within 60 days of purchase Products must have been purchased on or after July 1, 2013. Coverage includes material parts for 3 years and labor for 1 year.



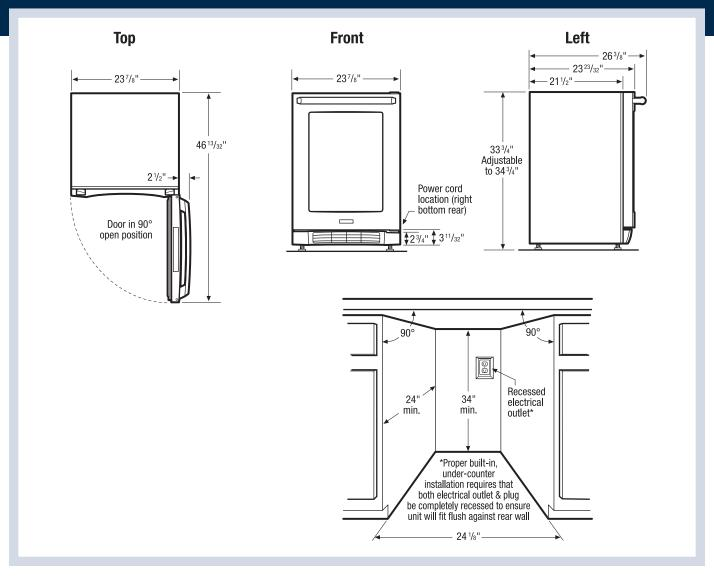
Capacity	5.36 Cu. Ft.
Door Swing	Right
Installation Type	Built-In/Freestanding
FEATURES	
IQ-Touch™ Electronic Controls	Yes
Fully Integrated Control Panel	Yes
Blue LED Display	Yes
Luxury-Glide® Full-Extension Glass Shelves	2
Lower Level Display Rack	Yes
Black Soft Coat Wireform Wine Rack	Yes
Metal Front on Racks	Yes
Luxury-Design® LED Lighting	Yes
Exhibit Lighting with Manual Control	Yes
Perfect Set® Controls	Yes
PureAdvantage® Air Filtration	Yes
Electronic Control Lock	Yes
Display Temp Mode (°C or °F)	Yes
Door Ajar Acoustic Alarm	Yes
High-Temperature Acoustic Alarm	Yes
Power Failure Acoustic Alarm	Yes
Mute Sound Control	Yes
Power-On/Off Control	Yes
Vacation Mode	Yes
Sabbath Mode (Star-K® Certified)	Yes
Frost-Free Performance	Yes
Dynamic Condenser	Yes
ENERGY STAR®	Yes
ADDITIONAL FEATURES	
Signature Soft-Arc Door and Handle Design	Yes
JV-Filtered, Tinted Glass Window	Yes
Luxury-Close™ Door	Yes
Adjustable Leveling Legs	4
A.D.A. Compliant*	Yes
ACCESSORIES	
Maple Wood Trim for Shelves – PN# 241919801	Optional
PureAdvantage® Replacement Air Filter – PN# EAFCBF	Included
SPECIFICATIONS	moradou
Color –	
Stainless Steel	S
Temperature Range	34°F – 45°F
Power Supply Connection Location	Right Bottom Rear
Voltage Rating	120V/60Hz
Connected Load (kW Rating) @120 Volts [‡]	0.15
Minimum Circuit Required (Amps)	15A
Shipping Weight (Approx.)	128 Lbs.
Only In Weight (Approx.) When properly installed, this model is A.D.Aqualified based on the United State Board's A.D.A./A.B.A. Accessibility Guidelines and the Department of Justice's 2t Standards for Accessible Design.	es Access
Standards for Accessible Design. For use on adequately wired 120V, dedicated circuit having 2-wire service with a ground wire. Appliance must be grounded for safe operation. NOTE: Always consult local and national electric codes. Refer to Product Installation.	



Height	33-3/4" - 34-3/4"
Vidth	23-7/8"
Depth (to Center of Arc) (with Door 90° Open)	26-3/8" 46-13/32"







Under-Counter Beverage Center Specifications

- Product Weight 118 Lbs.
- Voltage Rating 120V/60Hz/15 Amps
- Connected Load (kW Rating) @120 Volts = 0.15 kW (For use on adequately wired 120V, dedicated circuit having 2-wire service with a separate ground wire. Appliance must be grounded for safe operation.)
- Amps @ 120V = 1.5A
- · Electrical cable supplied.
- · Always consult local and national electric codes.
- Unit is designed for either freestanding or built-in, under-counter installation.
- Built-in, under-counter installation does not require additional airspace for top, sides or rear of unit.
- Proper built-in, under-counter installation requires that both electrical outlet and plug be completely recessed to ensure unit will fit flush against rear wall
- To allow for ease of installation and removal, it is recommended that cabinet rough opening dimensions be increased by at least 1/4" over product's dimensions.

- For proper ventilation, unit can NOT be installed behind closed doors; front grille MUST remain unobstructed.
- Must be positioned on flat, level surface, capable of supporting entire weight when fully loaded.
- · Leveling legs supplied to adjust height and level unit.
- Do not position unit near any heat source to ensure optimum performance.
- Unit requires zero clearance when installing flush with cabinet or wall.
- When installing against cabinet or wall that extends beyond front edge of unit, 2-1/2" minimum handle clearance required to allow for 90° door swing, providing sliding shelves with necessary clearance.

Note: For planning purposes only. Refer to Product Installation Guide on the web at electroluxappliances.com for detailed instructions.

Optional Accessories

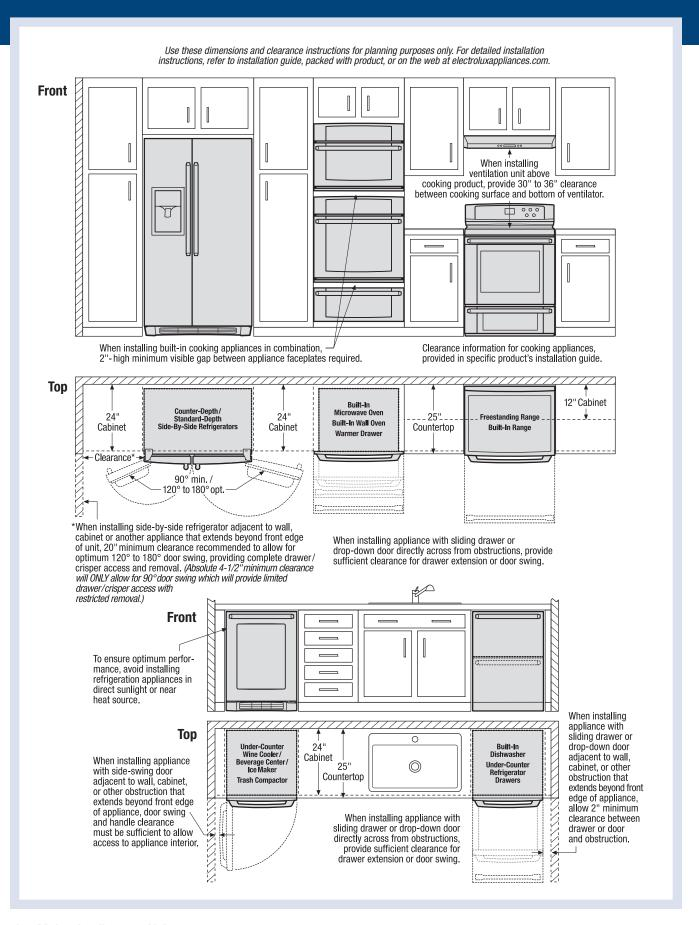
• Maple Wood Trim for Shelves - (PN# 241919801).



General Installation Guidelines

For Installation with Side-by-Side Refrigerator



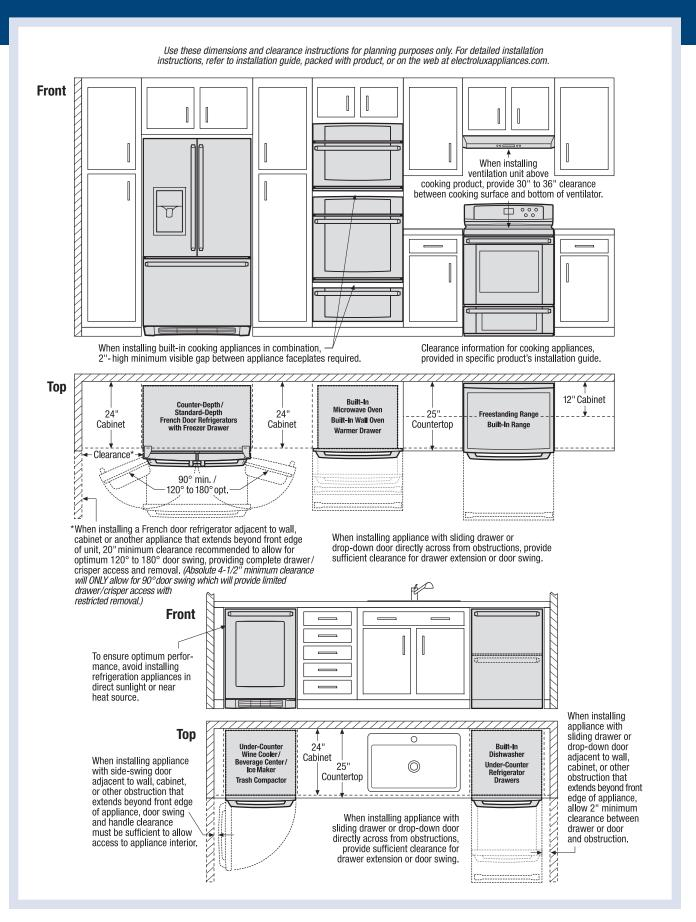


Electrolux Major Appliances, N.A.

General Installation Guidelines

For Installation with French Door Refrigerator

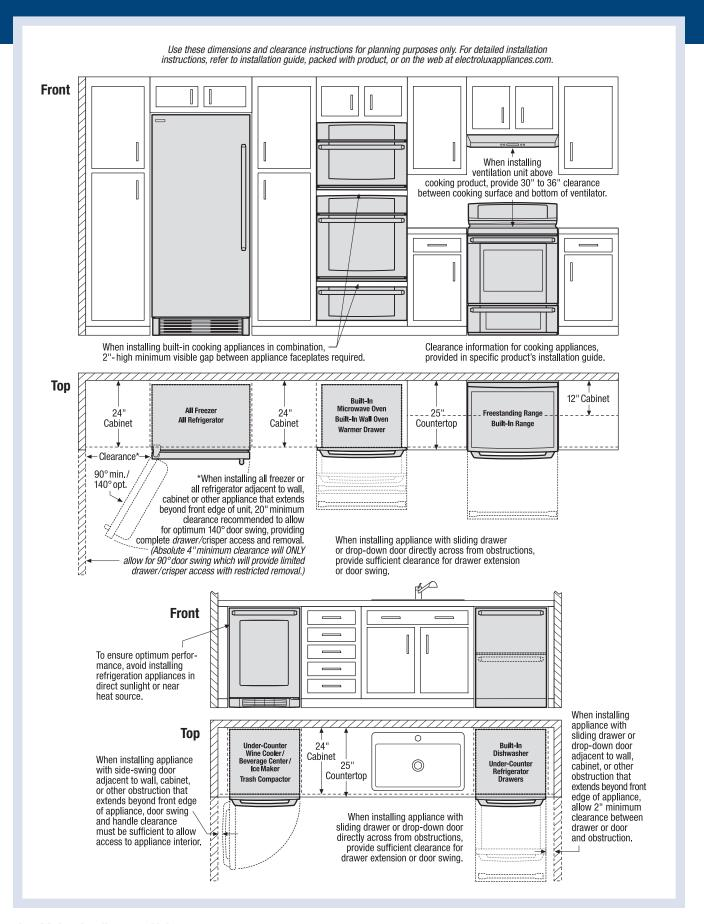




General Installation Guidelines

For Installation with All Refrigerator or All Freezer





Electrolux Major Appliances, N.A.