## **FEATURES**

**CENTRIS® FINGERTIP TILT** Select the perfect tension for your screen's center of gravity to achieve smooth fingertip tilt. Screen angle stays set until you decide to readjust.

POST-INSTALLATION HEIGHT ADJUSTMENT Adjust height up to 1" (25 mm) after mount is installed for ultimate flexibility.

Q-LATCH® MOUNTING SYSTEM Flat panel secures to mount with a latching flag. Easy to connect/disconnect - no tools needed!

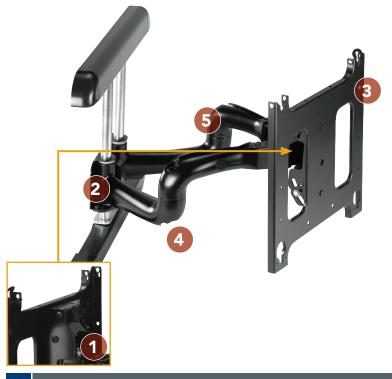
**EXTENDS UP TO 25"** Extends up to 25" (635 mm) for viewing from any angle!

CABLETRAC™ SYSTEM Channeled cable management provides quick and easy routing of cables.

## **SPECIFICATIONS**

Extension	25" (635 mm)
Tilt/Roll	-15°, +5°/ ±2.5°
Height Adjustment	1" (25 mm)
Dimensions* (HxWxD)	22.04" x 27.06" x 3.5" (560 x 687 x 89 mm)
Color	Black, Silver
Weight Capacity	200 lbs (90.7 kg)

<sup>\*</sup> Dimensions do not include interface bracket



## WHAT YOU NEED TO KNOW

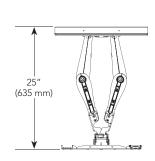
#### ORDERING OPTIONS

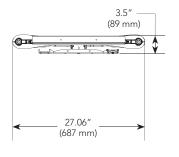
Available in custom and universal.

- PNRU = Universal 42 71"
- PNRXXXX = Custom (see MountFinder at www.chiefmfg.com)

# XpressShip"

## **TECHNICAL DRAWINGS**





## **RECOMMENDED ACCESSORIES**



PACCC1 Center Channel Speaker Adapter



**PACLR1** Left/Right Speaker Adapter



PAC715 VC Camera Shelf (above)

For a complete list of flat panel mount accessories see page 83.



