
# QUICK REFERENCE GUIDE



# ADA24RGL • 24" ADA Glass Door Refrigerator • ADA Series



# **MODEL DETAILS**

Model	Voltage/Hz	Door Swing	Finish	Shipping Weight
U-ADA24RGLS-13B	115 / 60	Field Reversible	Stainless Frame (Lock)	128 lb
U-ADA24RGLB-13B	115 / 60	Field Reversible	Black Frame (Lock)	128 lb

## ACCESSORIES

Model	Description	Finish	Shipping Weight
23074	Professional Door Handle, 1 1/4" Diameter	Stainless	2 lb
23073	Commercial Door Handle, 7/8" Diameter	Stainless	2 lb

## **FEATURES & BENEFITS**

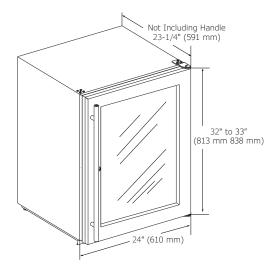
# QUICK REFERENCE GUIDE



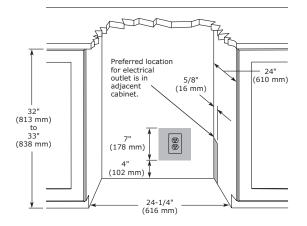
# ADA Series • 24" ADA Glass Door Refrigerator • ADA24RGL

#### DIMENSIONS

Dimensions shown apply to all finishes.



#### **CABINET CUT-OUT**



## **INSTALLATION NOTES**

When installing adjacent to wall, ensure 2  $^{1\!/\!2''}$  clearance on hinged side for 90° door opening, allowing ample room for door handle.

Cutout includes the additional  $\frac{1}{4}$  width overall to ensure proper installation.

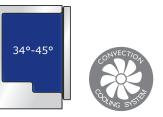
No additional clearance around sides, top or rear of unit is needed for ventilation.

Do not obstruct front grille air flow.

### SPECIFICATIONS

Model	ADA24RGL	
Amps: Running	1.2	
Capacity: Bottle (12 oz)	70	
Capacity: Can (12 oz)	140	
Capacity: Volume (cu ft)	5.4	
Control Type	Digital Touch Pad	
Dimensions: Product Depth	23 ¼" / 591 mm	
Dimensions: Product Height	32" / 813 mm	
Dimensions: Product Width	24" / 610 mm	
Energy Consumption: Avg. Per Year	300 kWh	
ENERGY STAR	No	
Product Weight: Max	122 lb	
Refrigerant Type	R600a	
Sabbath (Star K Certified)	Yes	
Temperature Range	34°F - 45°F	

#### COOLING SYSTEM



#### **ELECTRICAL REQUIREMENTS**

This unit requires a grounded, polarized 115 VAC, 60 Hz, 15 A power supply (normal household current).



Please visit U-Line.com to view this model's User Guide. All specifications are subject to change without notice.