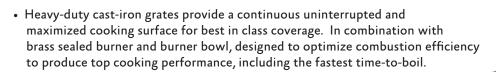

Model Number as shown KRT365




 Award winning CircuFlame™ brass sealed center power burner provides 30,000 Btu/hour of high-performance cooking power, featured in Michelin starred restaurants and used by the top chefs around the country. - 5 burner (365) configuration only.





Electric Griddle



Simmer Flame at 500 Btu



· High performance dual-flow burner system allows for significant turndown capability from high Btu performance (23,000 Btu/hour Front Burners) to low continuous simmer (500 Btu/hour All Burners). - NG

- · Patent pending, diamond stainless steel burner bowl, emphasizes the CircuFlameTM power burner. Allows for ease of cleaning with a water tight seal. - 5 burner (365) configuration only.
- Exclusive raised pattern burner cap design that is easy to remove and clean.
- Robust electronic ignition/re-ignition capability to provide safety and proper gas ignition. Igniter will continue to spark until the burner flame is established, and re-ignite in the case of flame blow out.
- Industry exclusive Marquise Accented[™] control panel.
- Elegantly backlit patent pending control knobs add functionality and brilliant illumination.
- · Zamak die-cast control knobs.
- Comes standard with Island Trim

GD configurations only

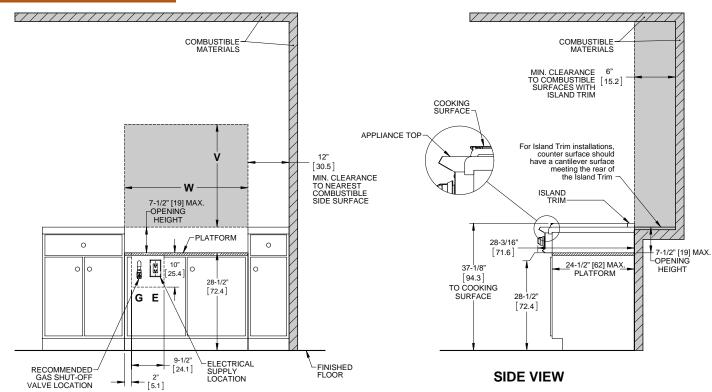
- 1/4" thick stainless steel robotically welded griddle plate.
- High performance infra-red gas burner system
- Thermostatically controlled.
- Teflon coated front grease tray for ease of cleaning.

OPTIONS & ACCESSORIES

- Available in Twelve (12) Hestan signature color finishes
- Backguards: Low Back 10" and High Shelf 20"
- Natural Gas (NG) or Liquid Propane (LP)
- Gas conversion kits (NG/LP)
- High altitude kit
- Wok Ring



INSTALLATION CLEARANCES WITH ISLAND TRIM



FRONT VIEW

- NOTES:

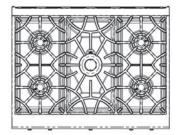
 * SHADED AREAS INDICATE WHERE COMBUSTIBLE MATERIALS ARE NOT ALLOWED.

 * APPLIANCE TOP MUST BE LEVEL OR HIGHER THAN THE ADJACENT COUNTERTOP SURFACES.

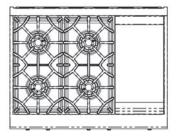
 * "G" IS GAS CONNECTION ZONE ON REAR WALL. MOUNT SHUT-OFF VALVE IN THIS ZONE
- FOR EASY ACCESS WHEN RANGETOP IS INSTALLED.
- * "E" IS ELECTRICAL SUPPLY ZONE
- * "W" IS APPLIANCE OPENING.
- * "V" IS MIN. CLEARANCE TO REQUIRED VENTILATION HOOD OR COMBUSTIBLE SURFACE.

DIMENSIONS IN BRACKETS [] ARE IN CM.

RANGETOP MODEL	W	V _(min)		
KRT365	36" [91.4]	30" [76.2]		
KRT364GD	36" [91.4]	30" [76.2]		
KRT485GD	48" [121.9]	30" [76.2]		



KRT365



KRT364GD

GAS REQUIREMENTS: 1/2" NPT gas connection. Minimum gas supply is 7" water column for natural gas and 11" for propane. Operating pressure at the manifold is 5" water column for natural gas and 10" for propane. All units require a regulated gas supply. (included)

ELECTRICAL REQUIREMENTS:

120V, 60Hz, 15 amps

Hestan Indoor products are approved for indoor use only. Hestan Commercial Corporation reserves the right to change materials and specifications without notice. Specify type of gas when ordering.

All	5	—— Cutout Dimensions ——		Total	Circuit	Griddle	Approx	
Models	Description	W (in.)	D (in.)	H (in.)	Btu's	Breaker Req	Btu's	SHP WT (lbs)
KRT365 -NG / -LP	36" Rangetop, 5 Burner	36"	24½" max + platform required	73/8"	107,000	15 Amps		230
KRT364GD -NG / -LP	36" Rangetop, 4 Burner with Griddle	e 36"	24½" max + platform required	73/8"	92,000	15 Amps	15,000	230













